Freezeless Utility & Sanitary Yard Hydrants



<u>All Sanitary, Thermaline and H34 hydrants comply</u> with the Safe Drinking Water Act effective 1/4/14



Freezeless, Low Lead, Sanitary Yard Hydrants are designed to produce immediate water flow in sub-zero temperatures.

- Specify for use in public areas such as camp grounds and parks or any location where potable water and low lead construction is required
- Hydrants are completely sealed to prevent ground water from entering the reservoir or service line
- Diverter spout allows independent water flow when hose is attached to backflow preventer
- The S4H meets ADA requirements for height and 5 lbs. maximum operating force

The Thermaline[®], *Low Lead*, Sanitary Water Connector is a compact unit especially designed to provide water service to mobile homes in freezing conditions.

- Ideal wherever a freezeless sanitary tight line installation is needed, such as, waterers for livestock
- High strength plastic casing is insulated with permanently molded and bonded polyurethane foam
- 15 watt (110-120v) portable insert heater, which costs about a penny a day to operate even at 50° below zero
- Wheel handle at surface level shuts off water below the frost line when hydrant is not in use

The Model H34, *Low Lead*, Sanitary is a nondraining hydrant that features a thermostatically controlled heating element that prevents water in the hydrant from freezing even at temperatures down to 20 degrees below zero.

One foot bury depth closed system design

Utility Hydrants are rugged and dependable with unrestricted and high capacity flow. Ideal for filling large vessels and for wash down purposes. Choose from Automatic or Manual close handle or Wheel handle models. Outlet connections from 3/4" NPT - 2" NPT. See page 2 & 5 for details.

For information, please contact:

WOODFORD

Freezeless Sanitary & Utility Yard Hydrants Model / Specifications

MODEL Pipe Inlet Pipe Casing Specifications S3-LL 1" N.P.T. Female 1 ¼" • Low Lead Complies with Safe Drinking Water Act effective 1/2	
COLL 4" N.D.T. Formala 4.1/" - Law Load Commission with Cofe Dwinking Mater Act affective d	
S3-LL 1" N.P.T. Female 1 ¼" • Low Lead <u>Complies with Safe Drinking Water Act effective 1/</u> Low Lead • ASSE 1052 Nidel® Model 37HF Double Check Backflow Pre Sanitary • Automatic draining Diverter Vent (Patent number 5, 701,825) • 3/8" galvanized steel operating pipe w/brass stem • 4" Sch 80 PVC reservoir pipe • Optional: ASSE 1057 Approved Device-Single Check vacuur	eventer
S4H-LL Sanitary 1" N.P.T. Female 1 ¼" • Low Lead <u>Complies with Safe Drinking Water Act effective 1/</u> Low Lead Meets ADA requirements for height and 5 lbs. Max operating ADA Compliant • ASSE 1052 Nidel® Model 37HF Double Check Backflow Pre • Automatic draining Flow Diverter (Patent number 5,701,825) • Push down and hold spring return handle to operate • 3/8" galvanized steel operating pipe w/brass stem • 3" Sch 80 PVC reservoir pipe • Venturi designed shut-off valve • Self Closing • Optional: ASSE 1057 Approved Device-Single Check vacuur	g force eventer
Thermaline®-LL 3/4" N.P.T. Female 1" • Low Lead <u>Complies with Safe Drinking Water Act effective 1/</u> Low Lead Brass head casting with 3/4" female pipe thread outlet • Brass head casting with 3/4" female pipe thread outlet Electric Heater • Polypropylene rigid structural foam cover • 15 watt (110-120v) portable insert heater with 3 prong plug • 1/4" galvanized steel operating pipe • Molded polyurethane foam insulation	<u>/4/14</u>
H Models 1" N.P.T. Male 1" • Low Lead <u>Complies with Safe Drinking Water Act effective 1/</u> Low Lead • 1' Bury Only Electric Heater • ASSE 1057 Approved hydrant	
H34-LL 3' long cord standard • *ASSE 1052 Nidel® Model 50HF High Flow Double Check B	
• Thermostatically controlled 65 watt, 120 volt, 60 cycle, low w	att density heating
H34-C25-LL 25' long cord element. ON @ 80°, OFF @ 90° • Shipping Weight: 13 Lbs each	
U34 3/4" N.P.T. 1" • 3/4" Brass Hose Thread Spout Utility Hydrant Female • Handle: Automatic (A) or Manual (M) U75 3/4" N.P.T. 1" • 3/4" N.P.T. Female Outlet	
Utility Hydrant Female • 5/4 N.F.1. Female Outlet • Handle: Automatic (A) or Manual (M)	
U100 1" N.P.T. 1 ¼" • 1" N.P.T. Female Outlet	
Utility Hydrant Female • Handle: Automatic (A), Manual (M) or Wheel (W)	
U125 1 ¼" N.P.T. 1 ¼" • 1 ¼" N.P.T. Female Outlet	
Utility Hydrant Male • Handle: Automatic (A), Manual (M) or Wheel (W)	
U1501 ½" N.P.T.1 ½"• 1 ½" N.P.T. Female OutletUtility HydrantFemale• 1 ½" N.P.T. Female Outlet	
U200 2" N.P.T. 2" • 2" N.P.T. Female Outlet	

See page 6 for all shipping weights

S3 Bury Schedule									S4H Bury S	Sched	lule					ſ
Bury Depth	1'	2'	3'	4' *	5' *	6' *	7' *	1	Bury Depth	1'	2'	3'	4' *	5' *	6' *	Ĩ
Reservoir Depth	10 1/2"	11 7/8"	13 1/4"	14 5/8"	16"	17 3/8"	18 3/4"		Reservoir Depth	12"	13 5/8"	15 3/8"	17"	18 7/8"	20 1/2"	
Overall Bury Depth	22 1/2"	35 7/8"	49 1/4"	62 5/8"	76"	89 3/8"	102 3/4"		Overall Bury Depth	24"	37 5/8"	51 3/8"	65"	78 7/8"	92 1/2"	
				* Must sl	nip by tru	ck line due	to length.						* Must	ship by truc	k line due	, ·

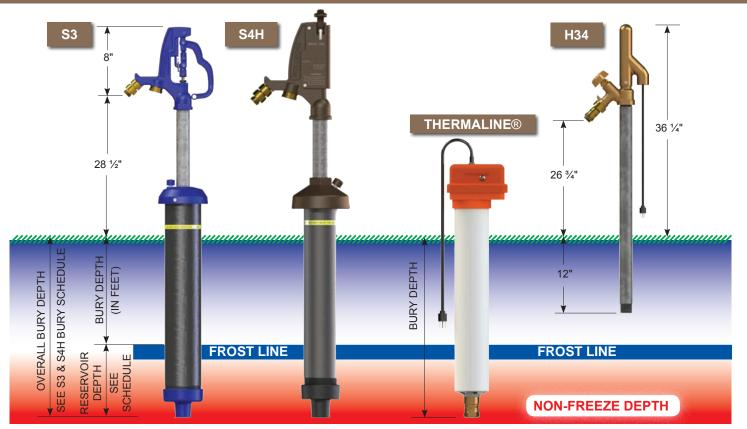
,	Must	ship	by	truck	line	due	to	leng	t

Must ship by truck line due to length.

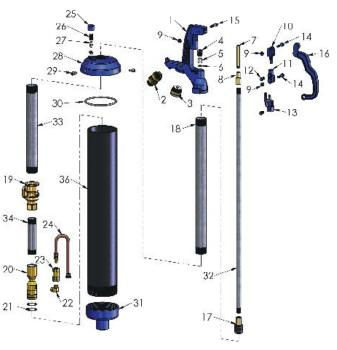
Util	Utility Hydrants Operating Rods											
U	34 Operatir	ng Pipe (Lever Handle)	U100/	J100/U125 Operating Pipe (Lever Handle)			00 Operatir	ng Pipe (Lever Handle)	U150 Operating Pipe (Wheel Handle)			
56	42128 42129 42130 42131 42132 42133 42133	1' Bury (25 ½" Long) 2' Bury (37 ½" Long) 3' Bury (49 ½" Long) 4' Bury (61 ½" Long) 5' Bury (73 ½" Long) 6' Bury (85 ½" Long) 7' Bury (97 ½" Long)	58	42126 42107 42108 42109 42110 42111 42112	1' Bury (31 ¼" Long) 2' Bury (43 ¼" Long) 3' Bury (55 ¼" Long) 4' Bury (55 ¼" Long) 5' Bury (79 ¼" Long) 6' Bury (91 ¼" Long) 7' Bury (103 ¼" Long)	60	42177 42178 42179 42180 42181 42182 42183	1' Bury (37 13/16" Long) 2' Bury (49 13/16" Long) 3' Bury (61 13/16" Long) 4' Bury (73 13/16" Long) 5' Bury (85 13/16" Long) 6' Bury (97 13/16" Long) 7' Bury (109 13/16" Lg.)	62	42163 42164 42165 42166 42167 42168 42169	1' Bury (39 7/16" Long) 2' Bury (51 7/16" Long) 3' Bury (63 7/16" Long) 4' Bury (75 7/16" Long) 5' Bury (87 7/16" Long) 6' Bury (99 7/16" Long) 7' Bury (111 7/16" Long)	
U	75 Operatir	ng Pipe (Lever Handle)	U1	50 Operatii	ng Pipe (Lever Handle)	U100/	125 Opera	ting Pipe (Wheel Handle)	U2	00 Operatii	ng Pipe (Wheel Handle)	
57	42125 42101 42102 42103 42104 42105 42106	1' Bury (24 1/8" Long) 2' Bury (36 1/8" Long) 3' Bury (48 1/8" Long) 4' Bury (60 1/8" Long) 5' Bury (72 1/8" Long) 6' Bury (84 1/8" Long) 7' Bury (96 1/8" Long)	59	42127 42113 42114 42115 42116 42117 42118	1' Bury (37 9/16" Long) 2' Bury (49 9/16" Long) 3' Bury (61 9/16" Long) 4' Bury (73 9/16" Long) 5' Bury (85 9/16" Long) 6' Bury (97 9/16" Long) 7' Bury (109 9/16" Lg.)	61	42156 42157 42158 42159 42160 42161 42162	1' Bury (33 11/16" Long) 2' Bury (45 11/16" Long) 3' Bury (57 11/16" Long) 4' Bury (69 11/16" Long) 5' Bury (81 11/16" Long) 6' Bury (93 11/16" Long) 7' Bury (105 11/16" Lg.)	63	42170 42171 42172 42173 42173 42174 42175 42176	1' Bury (40 3/16" Long) 2' Bury (52 3/16" Long) 3' Bury (64 3/16" Long) 4' Bury (76 3/16" Long) 5' Bury (88 3/16" Long) 6' Bury (100 3/16" Long) 7' Bury (112 3/16" Long)	

Freezeless Sanitary Yard Hydrants Rough-In / Parts List





		S3
ITEM	PART#	DESCRIPTION
	15219	S3 Head Assembly
		(Includes Items 1-16)
1	10449	Head
2	37HF-BR	37HF Backflow Preventer
3	15220	Diverter Assembly
4	10100	Packing Nut
5	10101	Packing
6	10102	Packing Support Washer
7	10104	Brass Rod Stem
8	10011	Reducing Coupling
9	10206	Hex Nut
10	10444	Upper Link
11	15211	Lower Link (with set screw 10019)
12	10019	Set Screw
13	15241	Cam and Clevis Assembly (blue)
14	10020	Link Bolt
15	10021	Lever Bolt
16	10443	Lever
17	10106	Plunger
18	10285	Upper Pipe
19	10017	Valve Body (1" NPT Inlet)
20	15189	Venturi Assembly
21	10321	Valve Body O-Ring (2 Required)
22	10432	Brass Elbow
23	10408	Check Valve
24	15216	Siphon Tube Assembly
25	10446	Vent Cap
26	10445	3/8" Pipe Nipple
27	15136	Snifter Valve
28	15218	Casing Cover w/Warning Label
29	10409	Reservoir Clamp Screw (3)
30	10410	Reservoir O-Ring
31	10401	Inlet Casting
	RK-Y1	Repair Kit (Includes Items 4-7 & 17)
	RK-SHL	Repair Kit (Includes Items 9-15)



Оре	rating Pipe	(Bury Depth & Length)	1 1⁄4"	Pipe Casing	(Bury Depth & Length)	1" Ex	ktension Pip	e (Bury Depth & Length)	Re	servoir Pip	e (Bury Depth & Length)
32	10023	1' Bury (35 1/2" Long)	33	10055	1' Bury (35 1/2" Long)	34	10411	1' Bury (5 %" Long)	35	10421	1' Bury (26" Long)
	10024	2' Bury (47 1/2" Long)		10056	2' Bury (47 1/2" Long)		10412	2' Bury (7" Long)		10422	2' Bury (39 ¼" Long)
	10025	3' Bury (59 1/2" Long)		10057	3' Bury (59 1/2" Long)		10413	3' Bury (8 3/6" Long)		10423	3' Bury (52 3/4" Long)
	10026	4' Bury (71 1/2" Long)		10058	4' Bury (71 1/2" Long)		10414	4' Bury (9 3/4" Long)		10424	4' Bury (66" Long)
	10027	5' Bury (83 1/2" Long)		10059	5' Bury (83 1/2" Long)		10415	5' Bury (11 1/8" Long)		10425	5' Bury (79 ½" Long)
	10028	6' Bury (95 1/2" Long)		10060	6' Bury (95 1/2" Long)		10416	6' Bury (12 1/2 " Long)		10426	6' Bury (92 3/4 " Long)
	10029	7' Bury (107 1/2" Long)		10061	7' Bury (107 1/2" Long)		10417	7' Bury (13 1/2 " Long)		10427	7' Bury (106 ¼ " Long)
										15201	Warning Label Kit

Freezeless Sanitary Yard Hydrants Parts Lists



			22			
		o /7	22			S4H
		6 M / ⁸ 🛋 1	.11 - 23	ITEM	PART #	DESCRIPTION
		A standard a			15137	Operating Link Assembly (Includes Items 1-5)
		2 10	-12	1	50040	Roll Pin
		51		2	10375	Clevis Link
	20			3	10376	Clevis
		• • • • • • • • • • • • • • • • • • •		4	10377	Clevis Pin
	19-		28	5	10319 10552	E-Ring (2) S4H Head
		14 16	29	7	10553	Handle
		15 17	30	8	10551	Handle Pin
				9	10328	Stop Screw
			41	10 11	10329 10336	Jam Nut Head Cover Screws (4)
		21		12	15240	Head Cover
		21 4 5		13	10307	Washer
			42	14	10308	Swivel Nut
			40	<u>15</u> 16	10494 10465	Lock Nut Operating Rod Extension
				17	10489	Spring
			32	18	15232	Packing Nut Assembly
				19	15220	Diverter Assembly
		T.	33	20 21	37HF-BR 10496	37HF Backflow Preventer Upper Pipe
				22	10555	Vent Cap
		01/03/03	34	23	10556	3/8" Pipe Nipple
	Dev	envoir Dine (Dury Depth 9 Length)		24	15136	Snifter Valve
		servoir Pipe (Bury Depth & Length) 10511 1' Bury (27 7/16" Long)	35 2	25 26	10554 10491	Casing Cover Cup Gasket
		10512 2' Bury (41 1/16" Long)		20	10534	Threaded Stud (3)
		10513 3' Bury (54 15/16" Long)	36	28	10483	Reservoir Flange
		10514 4' Bury (68 7/16" Long) 10515 5' Bury (82 5/16" Long)		29	10332	Flat Washer (3)
		10516 6' Bury (95 15/16'' Long)	31- 37	<u>30</u> 31	10331 10482	Hex Nut (3) Inlet Casting
		10517 7' Bury (129 3/8" Long)	38	32	10334	1" Lock Nut
			-	33	15233	Venturi Assembly
		ower Pipe (Bury Depth & Length) 10501 1' Bury (25 1/8" Long)	Operating Pipe (Bury Depth & Length) 42 10521 1' Bury (47 1/8" Long)	34	10321	Venturi O-Rings (2)
		10502 2' Bury (38 ¾" Long)	10522 2' Bury (60 3/4" Long)	35 36	15134 10322	Valve Plug Valve Plug Guide
		10503 3' Bury (52 ½" Long)	10523 3' Bury (74 1/2" Long)	37	10469	Inlet Screen
		10504 4' Bury (66 1/8" Long)	10524 4' Bury (88 1/8" Long)	38	10323	Snap Ring #3000
		10505 5' Bury (80" Long) 10506 6' Bury (93 5/8" Long)	10525 5' Bury (102" Long) 10526 6' Bury (115 5/8" Long)	39	10497	Coupling
		10507 7' Bury (107 3/8" Long)	10526 6' Bury (115 5/8" Long) 10527 7' Bury (129 3/8" Long) 5 1			
		3-2-			16-	14 $-315 6^{5}8^{7}910$
	THE	RMALINE	16			
ITEM	PART#	DESCRIPTION				
2	80055 80056	Cover, Woodford Cover, Thermaline	14			
3	80073	Carriage Bolt				
4	80068	Wing Nut				
<u>5</u>	80014 80013	Handle (Brass) Handle (Brass)				
<u>-^5a</u> 6	80013	Packing Nut				
*6a	80005	Packing Nut	i I			
7	30247	Packing				-
<u>*7a</u>	80008 85064	Packing Head Nut Assembly		ITCAA	DADT"	H34
8	80066	Yoke Nut		ITEM 1	PART# 30002	DESCRIPTION Handle Screw
10	85015	Combination Valve As-	· ₽ 10	2	30233	Wheel Handle
**11	80062	sembly Heater Well Thumb Nut		3	30107	Packing Nut
12	80063	Heater Well Washer	Operating Pipe (For Brass Head) 16 80081 1' Bury (11-1/8" long)	4 5	30247 30105	EPDM Packing Packing Washer
**13	85001	1' Heater Well Assembly	80082 2' Bury (23-1/8" long)	6	30105	Operating Stem
13a	85002	2' Heater Well Assembly 1' Heater Assembly	80083 3' Bury (35-1/8" long)	7	30008	Washer
**14	85061	(Includes 15) 2' Heater Assembly	80084 4' Bury (47-1/8" long)	8	30009	Washer Screw
		2' Heater Assembly	80085 5' Bury (59-1/8" long)	9	10542	H34 Head

80086

80087

80031

80032

80033

80034

80035

80036

80037

16a

Operating Pipe (For Cast Iron Head)

4' Bury (47-1/8" long) 5' Bury (59-1/8" long) 6' Bury (71-1/8" long)

7' Bury (83-1/8" long)

1' Bury (9-3/8" long) 2' Bury (21-3/8" long) 3' Bury (33-3/8" long)

4' Bury (45-3/8" long)

5' Bury (57-3/8" long) 6' Bury (69-3/8" long) 7' Bury (81-3/8" long)

10542 50HF-BR

10610

10541

10544

10545

10546

10543

10599

10560

RK-H34

RK-HTR

H34 Heater Cover

Compression Nut

Set Screw (2)

Compression Sleeve

H34 Head 50HF Backflow Preventer - Brass 1" Pipe Casing

Repair Kit (Includes Items 1-8)

Repair Kit (Includes Items 13-16)

H34 Heater Assembly - includes 3' Cord

H34 Heater Assembly - includes 12' Cord H34 Heater Assembly - includes 25' Cord

9

10 11

12

13

14

15

16

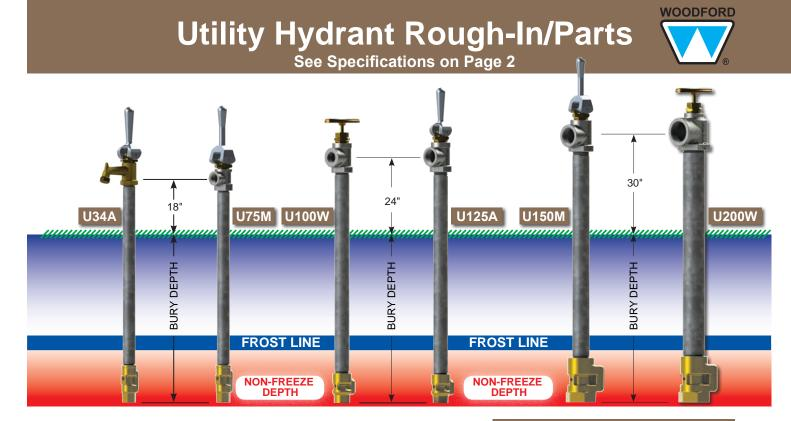
16a

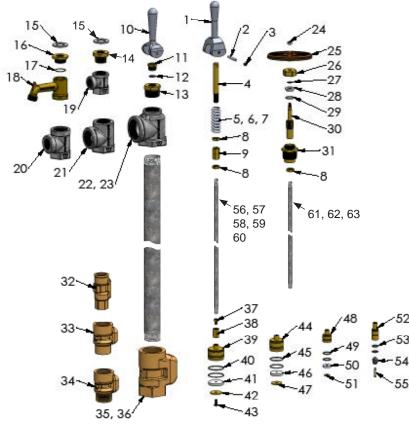
16b

2' Heater Well Assembly 1' Heater Assembly 85002 85061 (Includes 15) 2' Heater Assembly 14a 85062 (Includes 15) 15 Heater Cover Repair Kit (Includes Items 80061 **RK-THERM**

 RK-THERM
 5-12)

 * Parts 5a, 6a & 7a cannot be used with 85064 Head
 Nut Assembly. (For units sold before 6/1/2011) ** Old style heaters originally used in Thermalines with cast iron covers are replaced by items 11, 13 and 14. (Includes Item 12)





Items 56-63 Operating Rod lengths are listed on page 2

PART#	DESCRIPTION
41018	U34/U75 Plunger Repair Kit (Items 37, 38, 52-55)
41060	U100/U125 Plunger Repair Kit (Items 37,38, 43, 48-51)
41083	U150 Plunger Repair Kit (Items 37,38, 43, 44-47)
41093	U200 Plunger Repair Kit (Items 37-43)

		UTILITY HYDRANTS
ITEM	PART#	DESCRIPTION
1	41025	(M) Manual Close Handle
2	41202	Handle Pin
3	41201	Set Screw
4	41632	Stem
5	41033	Spring (U34 & U75)
6	41068	Spring (U100 & U125)
7	41102	Spring (U150 & U200)
8	41624	1/4" NPSM Locknut
9	41631	Coupling
10	41037	(A) Automatic Close Handle (N/A U150 & U200)
11	41029	Packing Nut
12	41014	O-Ring
13	41067	Bonnet Nut
14	41043	Bonnet Nut (75)
15	40040	Bearing Washer
16	41031	Bonnet Nut (U34)
17	50011	O-Ring (U34)
18	41036	Spout Head (U34)
19	41044	3/4" Head (U75)
20	41041	1" Head (U100)
21	41070	1 1/4" Head (U125)
22	41084	1 ½" Npt Tee (U150)
23	41095	2" Npt Tee (U200)
24	10206	5/16" Nut
25	41144	Wheel Handle
26	41005	Bonnet Nut
20	41215	O-Ring
28	41007	Packing Gland
29	41056	O-Ring
30	41145	Stem Screw
31	41061	Stuffing Box
32	41001	Valve Body (U34 & U75)
33	41021	Valve Body (U100)
<u> </u>	41040	
35	41064	Valve Body (U125)
36	41086	1 ½" Valve Body (U150)
		2" Valve Body (U200)
37	41013	Swivel Screw
38	41012	Swivel Coupling
39	41089	Plunger (U200)
40	41090	O-Ring (2-Req'd) (U200)
41	41091	Rubber Seat Washer (U200)
42	41092	Brass Washer (U200)
43	41059	Screw
44	41078	Plunger (U150)
45	41079	O-Ring (2-Req'd) (U150)
46	41080	Rubber Seat Washer (U150)
47	41081	Brass Washer (U150)
48	41055	Plunger (U100 & U125)
49	41056	O-Ring (2) (U100 & U125)
50	41057	Rubber Seat Washer (U100 & U125)
51	41058	Brass Washer (U100 & U125)
52	41015	Plunger (U34 & U75)
53	41014	O-Rings (2) (U34 & U75)
54	41016	Fuller Ball (U34 & U75)
55	41017	Fuller Ball Screw (U34 & U75)

Freezeless Sanitary & Utility Yard Hydrants Information



NOTICE

 All Yard Hydrants, except the H34, must be buried so that the valve body is located below the frost line for proper draining.

- All hydrants are intended For Irrigation and Outdoor Watering.
- All hydrants are not recommended for continuous use.
- All specifications are subject to change without notice.

Visit our website for Patent Information, Individual Spec. Sheets, Installation and Troubleshooting Instructions www.woodfordmfg.com or call 1-800-621-6032

Limited Warranty

All hydrants shown in this brochure are sold with a limited warranty for one year against defects in material and workmanship. We will replace or issue credit (at our option) for defective goods that are returned for inspection and found to be defective within one year of purchase from Woodford.

SHIPPING WEIGHTS (Lbs)											
Model / Bury Depth (Ft)	1	2	3	4	5	6*	7*				
S3	36	42	48	54	59	65	71				
S4H	36	40	45	49	54	58	62				
Thermaline®	7	9	12	14	17	19	22				
U34	9	11	13	15	17	19	21				
U75	8	10	12	14	16	18	20				
U100	12	15	18	20	23	26	29				
U125	13	16	19	22	25	28	31				
U150	20	23	26	29	32	36	39				
U200	25	29	33	37	41	45	49				

*6' & 7' hydrants must ship by truck line due to length.

Freezeless Yard Hydrants See separate brochure for models and features.



*NIDEL® Model 50HF Backflow Preventer



The patented NIDEL[®] Model 50HF high flow double check backflow preventer is standard equipment on specified Roof Hydrant models. It is intended for irrigation and outdoor watering and is designed to protect hose connections from backflow contamination in freezing and non-freezing conditions.

The Model 50HF automatically drains when the hose is removed and unlike single check vacuum breakers can be field tested for reliability.

- ASSE 1052 Approved
- Field Testable (see instruction sheet)
- Two independent check valves
- Drains automatically when hose is removed
- No spray back



Woodford Manufacturing Company 2121 Waynoka Road Colorado Springs, CO 80915 USA 800-621-6032 800-765-4115 (Fax) sales@woodfordmfg.com www.woodfordmfg.com

© Woodford Mfg. Co. 2013 Printed in the U.S.A.