

Roman Tub Faucet SRT-4272 **Installation and Service Instructions**



Model Numbers

SRT-4272 Faucet with Handspray

Finish Options

-STN Satin Nickel

-ORB Oil Rubbed Bronze

Chrome (standard finish)

Tools & Materials



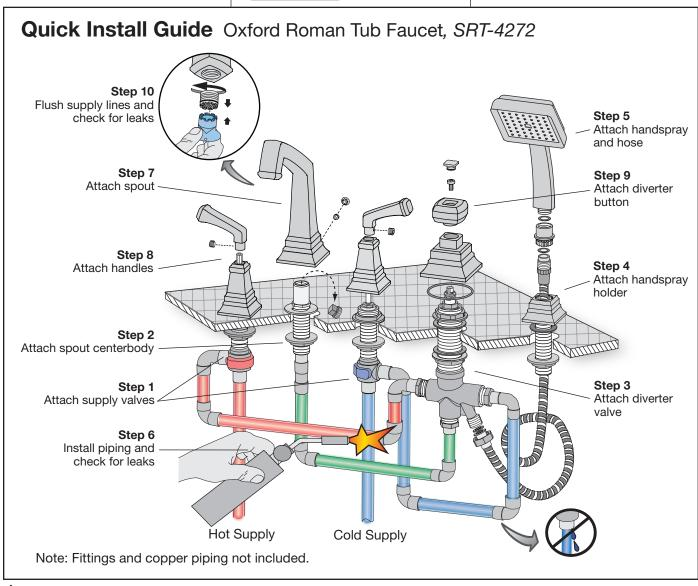
Need Help?

Symmons customer service: Phone: (800) 796-6667 Email: gethelp@symmons.com Monday - Friday 7:30 am - 6:00 pm EST www.symmons.com/service

Compliance

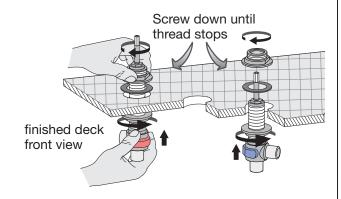
ASME A112.18.1/CSA B125.1



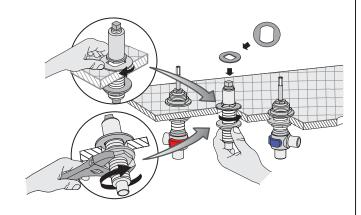


Installation Instructions

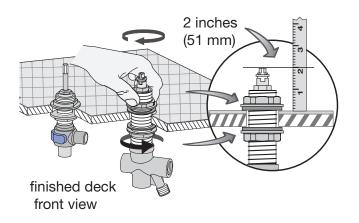
Step 1 Attach supply valves to deck



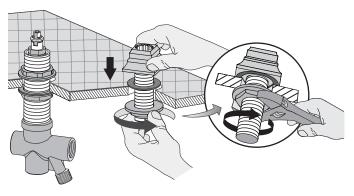
Step 2 Attach spout centerbody



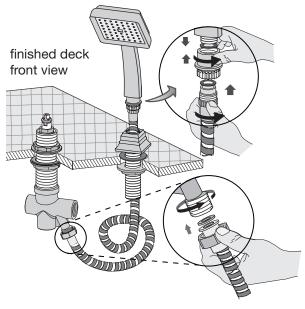
Step 3 Attach diverter valve



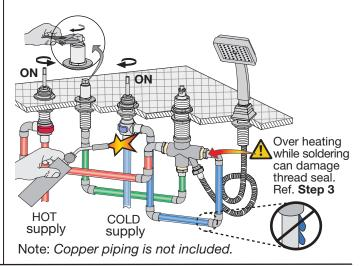
Step 4 Attach handspray holder



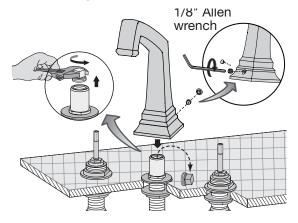
Step 5 Attach handspray and hose



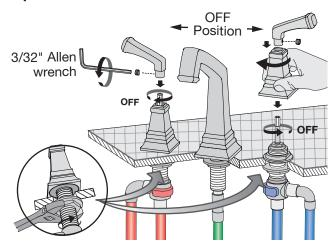
Step 6 Install plping and check for leaks



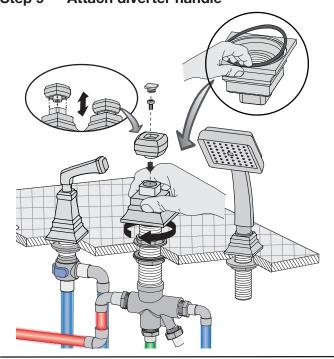
Step 7 Attach spout



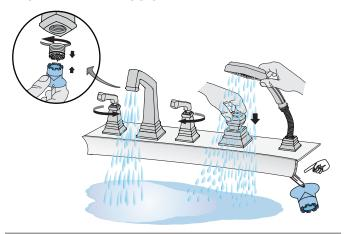
Step 8 Attach faucet handles



Step 9 Attach diverter handle



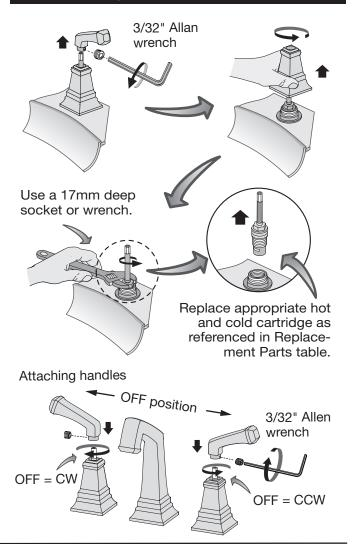
Step 10 Flush supply lines; check for leaks

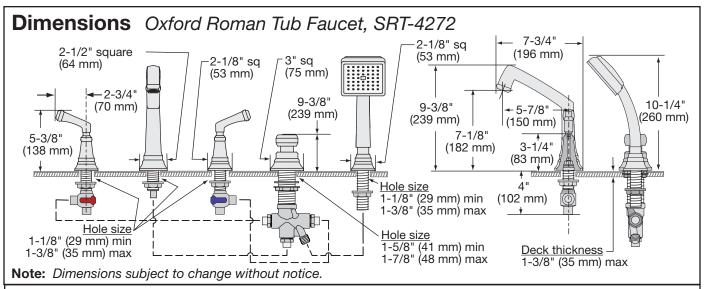


Care of faucet finish

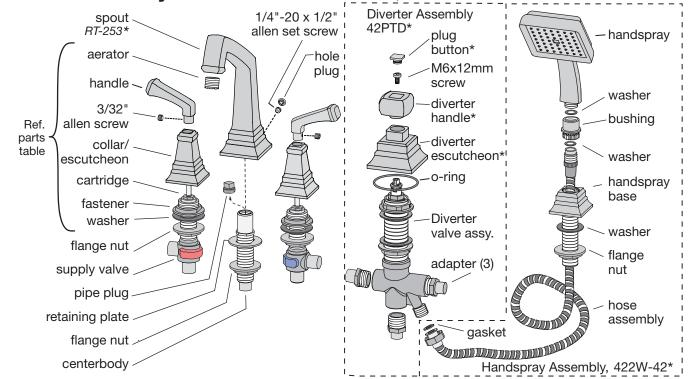
Clean finish area by using mild soap and water or non-abrasive cleaner and then rinse immediately. A non-abrasive wax may be used to preserve finish area.

Valve cartridge replacement





Parts Assembly Oxford Roman Tub Faucet, SRT-4272



Replacement Parts				
Part Number	Item	Part Number	Item	
RT-155	diverter valve assy.	RT-262	aerator removal key	
RT-422-KIT*	handle kit handle (2) screw (2) escutcheon (2) fastener (2) washer (2)	KN-114E (hot) OFF = CW KN-113E (cold) OFF = CCW	KN-113E identified by groove valve cartridge	

Ordering replacement parts:

Call Symmons customer service (800) 796-6667 • (781) 848-2250 M-F 7:30 am - 6:00 pm EST

Check our website for a list of Symmons distributors. www.symmons.com.

* Note: For decorative finish faucets append the appropriate suffix code letters to items marked with an asterisk (*)

Symmons Industries, Inc. ■ 31 Brooks Drive ■ Braintree, MA 02184

Phone: (800) 796-6667 Fax: (800) 961-9621

Website: symmons.com • Email: gethelp@symmons.com

