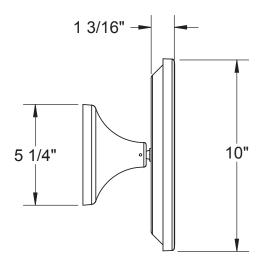


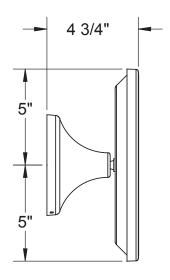
Catalog Number: IS1-X

Baci At Home

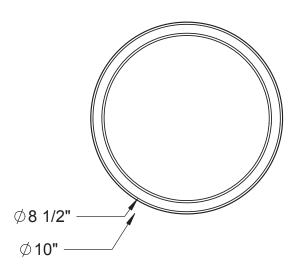




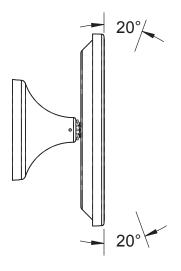
The typical user's eye height is 58 3/4" above the floor. So the mounting plate should be centered at that height.



This mirror is entirely constructed of Lexan, stainless steel and other rust-resistant materials. Thus it is well suited for use in ocean front or other corrosive atmospheres.



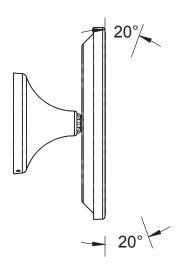
Top view Mirror tilts left and right

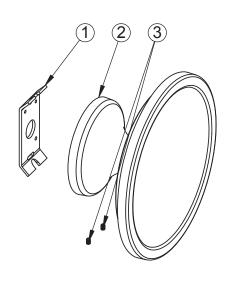


Installation

1) Attach the back plate securely to the wall.
2) Place the canopy over the back plate
3) Secure the mirror with the 2 setscrews in the canopy

Side view Mirror tilts up and down





IS1-X — Tilt Swivel Wall Mirror



Product Category Baci Classic Mirrors

Special Features Optical quality 3, 5 or 7X glass mirrors

Natural white LED lighting Corrosion resistant construction

5 year warrantee

Lighting Unlighted Lumens NA

Color Temperature NA
Color Rendering Index NA

Electrical

Watts NA
Volts NA
Hertz NA
Amps NA

UL Listing NA

Dimensions Mirror body 10" diameter

Canopy is 5 1/4" diameter

Projection 4 3/4"

Basic Model IS1-X-WB-3X

Body Types White Lexan body

Epoxy body

Magnification 3X

5X

Finish Options

Standard White

Other Models in this Family

IS1-LED LED Lighting

