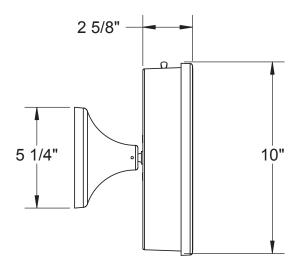


Catalog Number: IS1-H

## **Baci At Home**

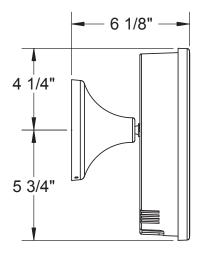


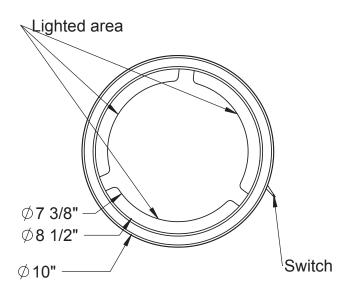
IS1-H



The center of the mirror body is 3/4" below the center of the outlet box. Since the typical user's eye height 18 58 3/4" the outlet box should be centered 59 1/2" above the floor

This mirror is entirely constructed of Lexan, stainless steel and other rust-resistant materials. Thus it is well suited for use in ocean front or other corrosive atmospheres





## Baci Classic Mirrors

IS1-H

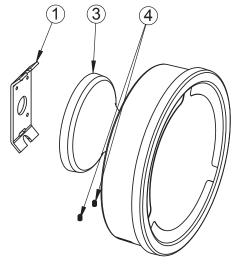
Top view Mirror swivels left to right

Installation

 Attach the backplate to the outlet box
Connect wires - green to ground, white to neutral and black to line
Place the canopy over the backplate
Secure the mirror with the 2 setscrews in the canopy

Side view Mirror tilts up and down

20°



Baci Classic Mirrors

## IS1-H — Tilt Swivel Wall Mirror

**Product Category** 



Special Features	Optical quality 3, 5 or 7X glass mirrors Natural white LED lighting Corrosion resistant construction 5 year warrantee
<b>Lighting</b> Lumens Color Temperature Color Rendering Index	Halo Light - High power incandescent 120 2500°K 98
<b>Electrical</b> Watts Volts Hertz Amps	40 120 60 .33
UL Listing	Furnishing - suitable for commerical or residential use in damp locations (US\C)
Dimensions	Mirror body 10" diameter Canopy is 5 1/4" diameter Projection 4 3/4"
Basic Model	IS1-H-WB-3X
Body Types	White Lexan body Epoxy body Metal body
Magnification	3X 5X 7X-Call for details
<b>Finish Options</b> Standard Premium Custom Gold	Chrome Satin Nickel, Bronze or Brass Polished Nickel, Copper Antique Brass, etc 24KT Gold, Kohler Vibrant Brushed Bronze, etc.
	Lighting Lumens Color Temperature Color Rendering Index Electrical Watts Volts Hertz Amps UL Listing Dimensions Basic Model Body Types Magnification Finish Options Standard Premium Custom

**Baci Classic Mirrors** 

## Other Models in this Family

IS1-LED LED Lighting



IS1-X Unlighted

